


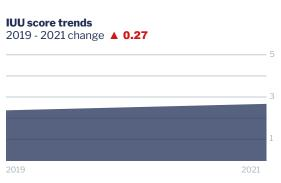


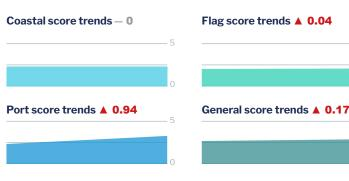
# Venezuela World ranking 14 of 152 countries 39 South America ranking 1 of 10 countries 1



West Atlantic ranking
1 of 29 countries ▲ 6







Note: Higher scores, and ranks closer to 1, indicate worse/poor performance. Green or red arrows show change in 2021 compared to 2019.

# **Coastal score**

2.29 – 0

### Coastal score by vulnerability

3.50 - 0

Related Indicators	2021	2019	change
Size of EEZ	4.0	4.0	<b>- 0</b>
Agreement over all maritime boundaries	5.0	5.0	<b>- 0</b>
Dependency on fish for protein	1.0	1.0	- 0
Authorise foreign vessels to operate in EEZ	not available	not available	

## Coastal score by prevalence

2.60 - 0

Has MSC-certified fisheries	<b>5.0</b> 5.0 - <b>0</b>
Views of MCS practitioners on coastal compliance incidents	<b>1.0</b>

## Coastal score by response

1.00 - 0

Coastal State is contracting party or cooperating non-contracting party to all relevant RFMOs 1.0 1.0

Operate a national VMS/FMC centre

1.0

1.0

-0

2019-2021







### 2.08 **▲ 0.04** Flag score **1.00** 2.50 Flag score by vulnerability 2019-2021 Related Indicators change 2021 2019 Distant water vessels on RFMO RAVs 3.0 2.0 **1.0 1.0** Distant water vessels under several RFMOs 2.0 1.0 1.00 **▼** 0.33 Flag score by prevalence -0Vessels on IUU lists 1.0 1.0 **- 0** View of fisheries observers on flag state compliance incidents 1.0 1.0 2.0 ▼ 1.0 Views of MCS practitioners on flag state compliance incidents 1.0 2.89 ▼ 0.36 Flag score by response -0Accepted FAO Compliance Agreement 5.0 5.0 not available Registered vessels with foreign or unknown ownership 3.0 Provision of vessel data for inclusion in Global Record **- 0** 5.0 5.0 Compliance with RFMO flag state obligations ▼ 1.0 2.0 3.0 Flag State is contracting party or cooperating non-contracting party to all 1.0 1.0 $-\mathbf{0}$ relevant RFMOs Indicator 'Authorised vessel data provided to FAO HSVAR" used in 2019 has now changed to 'Registered vessels with foreign or unknown ownership". **▲ 0.94 Port score** Port score by vulnerability 4.00 2019-2021 **Related Indicators** change 2021 2019 3.0 3.0 Number of fishing ports

Port visits by foreign fishing or carrier vessels	<b>5.0 5.0 -0</b>
Port score by prevalence 1.00 - 0	
Views of MCS practitioners on port compliance incidents	<b>1.0</b>
View of fisheries observers on port compliance incidents	<b>1.0</b> 1.0 - <b>0</b>







Port score by response 4.63   A 2.03  Related Indicators	2021	2010	2019-2021 change
Party to the PSMA	<b>5.0</b>	5.0	<b>– 0</b>
Party to the PSMA	5.0		
Designated ports specified for entry by foreign vessels	5.0	not applicable	
Compliance with RFMO port state obligations	4.0	1.0	▲ 3.0
General score 2.88 ▲ 0.17			
General score by vulnerability 3.00 ▲ 0.11			2019-2021
Related Indicators	2021	2019	change
Trade balance for fisheries products	3.0	2.0	▲ 1.0
Share of global imports	1.0	1.0	<b>- 0</b>
Perception of levels of corruption	5.0	5.0	<b>- 0</b>
Gross national income per capita	3.0	3.0	<b>-</b> 0
Volume of catches	1.0	1.0	<b>- 0</b>
General score by prevalence 1.43 ▲ 0.43			
Carded' under the EU IUU Regulation	1.0	1.0	<b>- 0</b>
Identified' by NOAA for IUU fishing	1.0	1.0	<b>- 0</b>
Mentions of IUU fishing in media reports	2.0	1.0	▲ 1.0
General score by response $\boxed{4.00}$ $-$ 0			
Mandatory vessel tracking for commercial seagoing fleet	not available	not available	
Demand for MSC products	5.0	5.0	<b>- 0</b>
Ratification/accession of UNCLOS Convention	5.0	5.0	<b>– 0</b>
Ratification/accession of UNFSA	5.0	5.0	<b>– 0</b>
Mentions in media reports to combatting IUU fishing	5.0	5.0	<b>– 0</b>
Have a NPOA-IUU	not available	not available	
Market State is contracting party or cooperating non-contracting party to relevant RFMOs	1.0	1.0	<b>- 0</b>